


Play **X-O Tic Tac Toe** with your late primer and level 1 piano students and reinforce note printing and note reading skills.

#### **VALENTINE'S DAY NOTE PRINTING**


#### X-O TIC TAC TOE

Look at Game 1 below. Instead of drawing an **X** in a square, Player 1 prints a C on a treble staff. Instead of drawing an **O** in a square, Player 2 prints a D on a treble staff. Remember, three in a row wins the game!

Game 1 - Cs and Ds



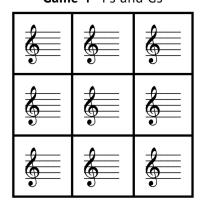
Game 3 - Es and Fs





Game 2 - Ds and Es

Game 4 - Fs and Gs





Game 2 - Ds and Es

<u>=</u>	<u>****</u>	<u>*************************************</u>
2==	<u> </u>	<u>2</u> ::::
<u>2</u>	<u>2</u>	2==

Game 4 - Fs and Gs

<u> </u>	<u>2</u>	<u>2</u>
<u> </u>	<del>)</del>	<u>*************************************</u>
2==	<u> 2</u>	2≔

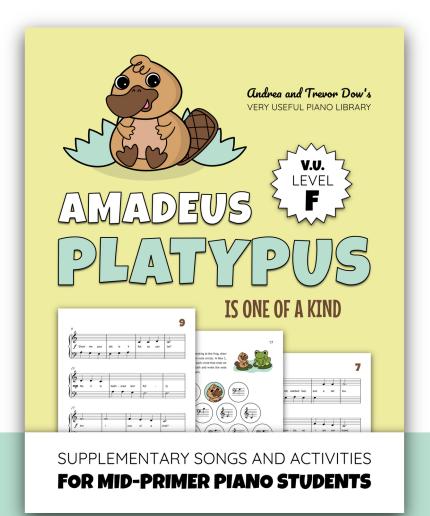
#### **PRIMER MUSIC**

Amadeus Platypus is One of a Kind is packed with middle C position music and activities that reinforce playing in 3/4 time.

This mid-primer resource follows the adventures of a confused platypus that can't decide if it is a duck, frog, beaver, dog... or something else entirely!

Inside you will discover 7 piano solos, a duet, warm-up exercises, note reading games, sight-reading and rhythm activities, a practice tracker, and a certificate.



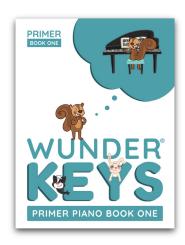


**AVAILABLE ON AMAZON** 

**BUY NOW** 

Andrea and Trevor Dow's
VERY USEFUL PLANO LIBRARY

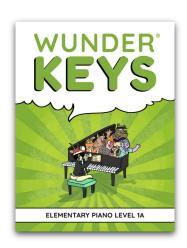
### **CLICK FOR PRIMER METHOD BOOKS**

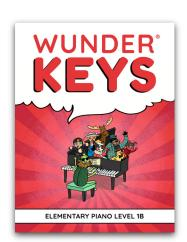








### **CLICK FOR LEVEL 1 AND 2 METHOD BOOKS**












#### **CLICK FOR INTERMEDIATE METHOD BOOKS**









## X-O TIC TAC TOE

Look at Game 1 below. Instead of drawing an **X** in a square, Player 1 prints a C on a treble staff. Instead of drawing an **O** in a square, Player 2 prints a D on a treble staff. Remember, three in a row wins the game!

Game 1 - Cs and Ds

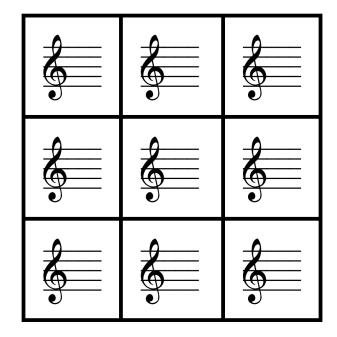


Game 3 - Es and Fs






Game 2 - Ds and Es




Game 4 - Fs and Gs




# X-O TIC TAC TOE

Look at Game 1 below. Instead of drawing an **X** in a square, Player 1 prints a C on a bass staff. Instead of drawing an **O** in a square, Player 2 prints a D on a bass staff. Remember, three in a row wins the game!

Game 1 - Cs and Ds




Game 3 - Es and Fs





Game 2 - Ds and Es



Game 4 - Fs and Gs

2=	<b>2</b>	<b>2</b>
<u>2</u>	<del>2</del>	<u>2</u>
<u>2</u>	<del>2</del> ::::::::::::::::::::::::::::::::::::	<u> </u>